

## Standard Range VRLA



EverExceed<sup>®</sup> Patented Robust AGM Technology

ST-1240 VALVE REGULATED LEAD ACID BATTERY FOR TELECOM / ELECTRIC UTILITY APPLICATIONS 12V 40.0 AH @ 10 HR to 1.80VPC 12V 45.6 AH @ 20 HR to 1.75VPC





### **Innovative Features**

- Thick positive plate design for maximum service float life 12 years design life @ 20°C(68°F).
- 🖽 UL Recognized component.
- Solve regulated lead acid battery (VRLA).
- High-Compression Absorbed Glass Mat technology (AGM) for greater than 99% recombination efficiency.
- Proprietary Fixed Orifice Plate Pasting technology applying active materials on both sides of the grid for consistent cell-to-cell performance, higher capacity and uniform grid protection.
- Derates at a low internal pressure.
- E Heavy duty insert copper alloy terminals for ease of assembly, reduced maintenance and increased safety.
- Advanced lead tin calcium alloy, reduces grid corrosion and promotes long battery life.
- <sup>™</sup> Over-sized, through the partition inter-cell welds provide low resistance connections, with minimal power loss.
- Flame arresting, low pressure safety release venting system for individual cells, recognized per U.L. 924.
- E Multicell design for ease of installation and maintenance
- E Horizontal or vertical operation.
- 🟥 Standard:
  - Reinforced ABS (UL 94HB) container and cover **Optional:**
  - Flame-retardant reinforced ABS container and cover compliant with U.L.94 V-0 with an Oxygen limiting Index of greater than 28%.

12 VOLTS - 40.0 AMPERE HOUR @ 10 HOUR RATE											
	AH Capacity to 1.80VPC @ 68°F (20°C)										
End Point Volts/Cell	1.5hr	2hr	3hr	4hr	5hr	8hr	10hr	12hr	20hr	24hr	
1.80	28.5	30.6	32.7	34.0	35.3	38.5	40.0	40.7	45.2	45.4	

### For Telecom / Electric Utility Applications















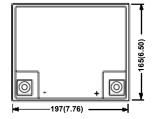


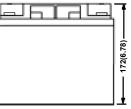
www.everexceed.com

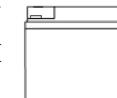
**Copyright © EverExceed Corporation. All rights reserved.** 

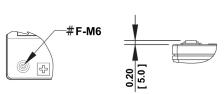
# Standard Range VRLA











#### Length: 197mm Width: 165mm Height: 172mm

Electrical Specifications									
Cells Per Unit Voltage Per Unit		Weight Electroly		Maximum Discharge Current	Short Circuit Current	Ohms Imped 60 Hz( $\Omega$ )			
6	12.84	30.4lbs 13.8kg	SG = 1.300	254 Amps	1700 Amps	0.0060			

Capacity	45.6 Ah @ 20 hr. rate to 1.75 volts per cell @ 68°F (20°C). 40.0 Ah @ 10 hr. rate to 1.80 volts per cell @ 68°F (20°C).
Applicable Operating Temperature Range	-40°F (-40°C) to +158°F (70°C).
Ideal Operating Temperature Range	+68°F (+20°C) to +82.4°F (28°C).
Floating Charging Voltage	13.5 to 13.8 VDC/unit Average at 68°F~77°F (20°C~25°C).
Recommended Maximum Charging Current Limit	0.25C20 amperes (11.4 amperes @ 100% depth of discharge) @ 20 hr. rate.
Equalization and Cycle Service Charging Voltage	14.4 to 14.8 VDC/unit Average at 68°F~77°F (20°C~25°C).
Maximum AC Ripple (Charger)	0.5% RMS or 1.5% P-P of float charge voltage recommended for best results. Maximum voltage allowed = 1.4% RMS (4% P-P). Maximum current allowed = 2.28 amperes RMS (C/20).
Self Discharge	EverExceed Standard Range batteries may be stored for up to 12 months at 68°F~77°F (20°C~25°C) and then a freshening charge is required. For higher temperatures the time interval will be shorter.
Accessories	Inter unit connectors racks and cabinet systems are available.
Terminal: Inserted	Threaded copper alloy insert terminal
Terminal Hardware Initial Torque: Inserted Terminal	9 N-m

	Constant Power Discharging Ratings - Watts Per Cell @ 20°C (68°F)											
End Point Volts/Cell	1.5hr	2hr	3hr	4hr	5hr	8hr	10hr	12hr	20hr	24hr		
1.85	35.5	29.3	22.3	16.4	13.5	9.02	7.49	6.35	4.25	3.53		
1.80	37.4	30.7	23.5	17.2	14.2	9.53	7.93	6.76	4.43	3.75		
1.75	39.1	31.5	25.0	17.6	14.7	9.67	8.07	6.88	4.52	3.83		

	Constant Current Discharging Ratings - Amperes Per Cell @ 20°C (68°F)										
End Point Volts/Cell	1.5hr	2hr	3hr	4hr	5hr	8hr	10hr	12hr	20hr	24hr	
1.85	18.5	14.5	10.5	8.07	6.65	4.53	3.74	3.18	2.16	1.83	
1.80	19.0	15.3	10.9	8.51	7.06	4.81	4.00	3.39	2.26	1.89	
1.75	19.9	15.6	11.3	8.73	7.24	4.94	4.11	3.50	2.28	1.93	

**Note:** Batteries to be mounted with 0.5 in (1.25 cm) spacing minimum and free air ventilation. Specifications subject to change without notification.

