

Solar Gel Range VRLA



PERFORMANCE SO CE SA CES

ES26-12G

EVEREXCEED GEL TECHNOLOGY EXCELS IN CYCLING APPLICATIONS

GELLED VALVE REGULATED LEAD ACID BATTERY (GVR) FOR CYCLING APPLICATIONS

12V 26.5AH @ 20 HR RATE to 1.75VPC 12V 29.5AH @ 100 HR RATE to 1.75VPC 12V 23.3AH @ 10 HR RATE to 1.80VPC



Innovative Features

- ™ Valve regulated lead acid (VRLA);
- Sulfuric acid thixotropic gel, electrolyte in solid gel form will not stratify no equalization charge required, Gel powder from Europe leading supplier to ensure the unique performance of gel battery;
- Microporous rubber and corrugated PVC SiO₂ separator, the special design increase the high porosity and anti-corrosion and decrease the internal resistance;
- Virgin Pure Lead Tin and thick positive plate technology design for maximum service float life 12 years design life @25°C(77°F);
- Proprietary Fixed Orifice Plate Pasting technology applying active materials on both sides of the grid for consistent cell-to-cell performance, higher capacity and uniform grid protection.
- Thickness positive plate plus optimized plate alloy to anti-corrosion;
- Unique performance against high temperature;
- $\begin{tabular}{l} \begin{tabular}{l} \begin{tab$
- Operates at a low internal pressure;
- Very low gassing due to internal gas recombination;
- Flame-arresting one-way pressure relief vent for safety and long life;
- $\begin{tabular}{ll} \blacksquare \end{tabular}$ Rated non-spillable by ICAO, IATA and DOT.

	12 VOLTS - 26.5 AMPERE HOUR @ 20 HOUR RATE												
	AH Capacity to 1.75VPC @ 25°C (77°F)												
End Point Volts/Cell	1.5hr	2hr	3hr	4hr	5hr	8hr	10hr	12hr	20hr	24hr	48hr	72hr	100hr
1.75	15.5	17.4	18.9	19.8	20.5	23.0	23.9	24.4	26.5	26.9	27.6	28.6	29.5

THE MOST RELIABLE BATTERY FOR RENEWABLE ENERGY













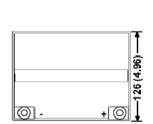







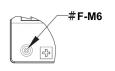
Solar Gel Range VRLA

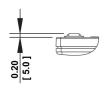












Height: 176mm

Length: 166mm Width: 126mm

Electrical Specifications										
Cells Per Unit	Voltage Per Unit	Weight	Electrolyte	CCA @ -18°C (0°F)	Short Circuit Current	Ohms Imped 60 Hz(Ω)				
6	12.84	20.7lbs 9.40kg	SG = 1.280	190 Amps	1100 Amps	0.0108				

Capacity	26.5 Ah @ 20 hr. rate to 1.75 volts per cell @ 25°C (77°F). 29.5 Ah @ 100 hr. rate to 1.75 volts per cell @ 25°C (77°F). 23.3 Ah @ 10 hr. rate to 1.80 volts per cell @ 25°C (77°F).						
Applicable Operating Temperature Range	40°C (-40°F) to +70°C (+158°F).						
Ideal Operating Temperature Range	+20°C (+68°F) to +35°C (+95°F).						
Floating Charging Voltage	13.5 to 13.8 VDC/unit Average at 25°C (77°F).						
Recommended Maximum Charging Current Limit	0.25C20 amperes (6.63 amperes @ 100% depth of discharge) @ 20 hr. rate to 1.75VPC.						
Equalization and Cycle Service Charging Voltage	14.1 to 14.4 VDC/unit Average at 25°C (77°F).						
Maximum AC Ripple (Charger)	0.5% RMS or 1.5% P-P of float charge voltage recommended for best results. Maximum voltage allowed = 1.4% RMS (4% P-P). Maximum current allowed = 1.33 amperes RMS (C/20) to 1.75VPC.						
Self Discharge	EverExceed Solar Gel Range batteries may be stored for up to 24 months at 20°C (68°F) and then a freshening charge is required. For higher temperatures the time interval will be shorter.						
Accessories	Inter unit connectors racks and cabinet systems are available.						
Terminal: Inserted	Threaded copper alloy insert terminal.						
Terminal Hardware Initial Torque: Inserted Terminal	9 N-m						

Constant Power Discharging Ratings - Watts Per Cell @ 25°C (77°F)											
End Point Volts/Cell	1.5hr	2hr	3hr	4hr	5hr	8hr	10hr	12hr	20hr	24hr	
1.85	16.4	15.4	11.3	8.95	7.45	5.23	4.34	3.69	2.44	2.08	
1.80	19.3	16.3	11.8	9.42	7.84	5.52	4.58	3.93	2.57	2.18	
1.75	19.7	15.7	11.3	8.97	7.48	5.23	4.37	3.72	2.45	2.07	

Constant Current Discharging Ratings - Amperes Per Cell @ 25°C (77°F)													
End Point Volts/Cell	1.5hr	2hr	3hr	4hr	5hr	8hr	10hr	12hr	20hr	24hr	48hr	72hr	100hr
1.85	9.52	8.01	5.78	4.57	3.77	2.63	2.17	1.85	1.22	1.04	0.54	0.38	0.28
1.80	10.1	8.52	6.12	4.85	4.00	2.79	2.33	1.98	1.29	1.09	0.56	0.39	0.29
1.75	10.3	8.72	6.29	4.95	4.10	2.87	2.39	2.03	1.33	1.12	0.57	0.40	0.30

Note: Batteries to be mounted with 0.5 in (1.25 cm) spacing minimum and free air ventilation. Specifications subject to change without notification.















