

EXCELLENT CYCLING ABILITY FOR



DP-675

SEALED VRLA MONOBLOC AGM BATTERIES
VALVE REGULATED LEAD ACID BATTERY
FOR CYCLING APPLICATIONS

6V 75.0AH @ 20 HR RATE to 1.75VPC 6V 85.5AH @ 100 HR RATE to 1.75VPC

LONG DURATION

SOLAR / PHOTOVOLTAIC
WIND GENERATION
INVERTER / MOBILITY
TELECOMMUNICATION

APPLICATIONS

Innovative Features

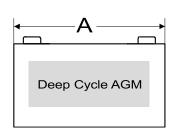
- Thick positive plate design and high Tin alloy~12 years design life @ 20°C(68°F).
- UL Recognized component.
- Valve regulated lead acid battery (VRLA).
- High-Compression Absorbed Glass Mat technology (AGM) for greater than 99% recombination efficiency.
- Proprietary Fixed Orifice Plate Pasting technology applying active materials on both sides of the grid for consistent cell-to-cell performance, higher capacity and uniform grid protection.
- Operates at a low internal pressure.
- Heavy duty insert copper terminals for ease of assembly, reduced maintenance and increased safety.
- Advanced lead tin calcium alloy, reduces grid corrosion and promotes long battery life.
- Standard: Reinforced ABS (UL 94HB) container and cover.

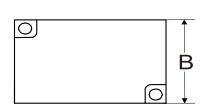
 Optional: Flame-retardant reinforced ABS container and cover compliant with U.L.94 V-0 with an Oxygen limiting Index of greater than 28%.
- Over-sized, through the partition inter-cell welds provide low resistance connections, with minimal power loss.
- Flame arresting, low pressure safety release venting system for individual cells, recognized per U.L. 924.
- Horizontal or vertical operation.

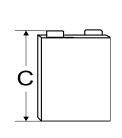
	6 VOLTS - 75.0 AMPERE HOUR @ 20 HOUR RATE											
	AH Capacity to 1.75VPC @ 20°C (68°F)											
End Point Volts/Cell	1.5hr	2hr	3hr	4hr	5hr	8hr	10hr	12hr	20hr	24hr	100hr	
1.75	48.3	51.6	55.4	58.2	59.7	65.3	67.5	69.7	75.0	76.4	85.5	

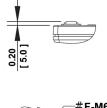
Deep Cycle AGM Range













Length(A): 185mm Width(B): 112mm Height(C): 205mm

Electrical Specifications										
Cells Per Unit	Voltage Per Unit Weight		Electrolyte	Maximum Discharge Current	Short Circuit Current	Ohms Imped 60 Hz(Ω)				
3	6.42	24.9lbs 11.3kg	SG = 1.300	476 Amps	1800 Amps	0.0038				

Capacity	75.0 Ah @ 20 hr. rate to 1.75 volts per cell @ 20°C (68°F). 85.5 Ah @ 100 hr. rate to 1.75 volts per cell @ 20°C (68°F).
Applicable Operating Temperature Range	-40°C (-40°F) to +70°C (158°F).
Ideal Operating Temperature Range	+20°C (+68°F) to +30°C (+86°F).
Floating Charging Voltage	6.75 to 6.90 VDC/unit Average at 25°C (77°F).
Recommended Maximum Charging Current Limit	0.25C20 amperes (18.7 amperes @ 100% depth of discharge) @ 20 hr. rate to 1.75VPC.
Equalization and Cycle Service Charging Voltage	7.05 to 7.20 VDC/unit Average at 25°C (77°F).
Maximum AC Ripple (Charger)	0.5% RMS or 1.5% P-P of float charge voltage recommended for best results. Maximum voltage allowed = 1.4% RMS (4% P-P). Maximum current allowed = 3.75 amperes RMS (C/20) to 1.75VPC.
Self Discharge	EverExceed Deep Cycle AGM Range batteries may be stored for up to 12 months at 20°C (68°F) and then a freshening charge is required. For higher temperatures the time interval will be shorter.
Accessories	Inter unit connectors racks and cabinet systems are available.
Terminal: Inserted	Threaded copper alloy insert terminal.
Terminal Hardware Initial Torque: Inserted Terminal	9 N-m

	Constant Power Discharging Ratings - Watts Per Cell @ 20°C (68°F)											
End Point Volts/Cell	1.5hr	2hr	3hr	4hr	5hr	8hr	10hr	12hr	20hr	24hr	100hr	
1.85	57.0	46.1	32.8	26	21.6	14.9	12.5	10.8	7.0	5.85	1.55	
1.80	60.4	48.0	34.4	27.2	22.7	15.5	12.9	11.1	7.3	6.15	1.66	
1.75	62.5	49.9	35.1	27.9	23.1	15.9	13.3	11.3	7.4	6.26	1.71	

	Constant Current Discharging Ratings - Amperes Per Cell @ 20°C (68°F)											
End Point Volts/Cell	1.5hr	2hr	3hr	4hr	5hr	8hr	10hr	12hr	20hr	24hr	100hr	
1.85	29.4	23.6	17.0	13.4	11.2	7.46	6.10	5.18	3.43	2.90	0.78	
1.80	31.5	25.1	17.8	14.0	11.6	7.88	6.53	5.62	3.64	3.08	0.82	
1.75	32.2	25.8	18.5	14.6	11.9	8.17	6.75	5.81	3.75	3.18	0.85	

Note: Batteries to be mounted with 0.39 in (1.00 cm) spacing minimum and free air ventilation. Specifications subject to change without notification.