

## EXCELLENT CYCLING ABILITY FOR



SEALED VRLA MONOBLOC AGM BATTERIES
VALVE REGULATED LEAD ACID BATTERY
FOR CYCLING APPLICATIONS

DP-6330

6V 330AH @ 20 HR RATE to 1.75VPC 6V 374AH @ 100 HR RATE to 1.75VPC

## LONG DURATION

SOLAR / PHOTOVOLTAIC
WIND GENERATION
INVERTER / MOBILITY
TELECOMMUNICATION

APPLICATIONS

## **Innovative Features**

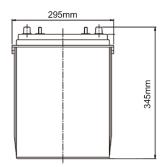
- Thick positive plate design and high Tin alloy~12 years design life @ 20°C(68°F).
- UL Recognized component.
- Valve regulated lead acid battery (VRLA).
- High-Compression Absorbed Glass Mat technology (AGM) for greater than 99% recombination efficiency.
- Proprietary Fixed Orifice Plate Pasting technology applying active materials on both sides of the grid for consistent cell-to-cell performance, higher capacity and uniform grid protection.
- Operates at a low internal pressure.
- Heavy duty insert copper terminals for ease of assembly, reduced maintenance and increased safety.
- Advanced lead tin calcium alloy, reduces grid corrosion and promotes long battery life.
- Standard: Reinforced ABS (UL 94HB) container and cover.


  Optional: Flame-retardant reinforced ABS container and cover compliant with U.L.94 V-0 with an Oxygen limiting Index of greater than 28%.
- Over-sized, through the partition inter-cell welds provide low resistance connections, with minimal power loss.
- Flame arresting, low pressure safety release venting system for individual cells, recognized per U.L. 924.
- Horizontal or vertical operation.

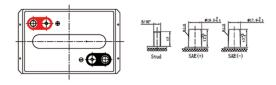
	6 VOLTS - 330 AMPERE HOUR @ 20 HOUR RATE												
	AH Capacity to 1.75VPC @ 20°C (68°F)												
End Point Volts/Cell	1.5hr	2hr	3hr	4hr	5hr	8hr	10hr	12hr	20hr	24hr	100hr		
1.75													

## Deep Cycle AGM Range









Length: 295mm Width: 178mm Height: 345mm

Electrical Specifications										
Cells Per Unit	Voltage Per Unit	Weight	Electrolyte	Maximum Discharge Current	Short Circuit Current	Ohms Imped 60 Hz(Ω)				
3	6.42	108lbs 49.0kg	SG = 1.300	2100 Amps	6600 Amps	0.0012				

Capacity	330 Ah @ 20 hr. rate to 1.75 volts per cell @ 20°C (68°F). 374 Ah @ 100 hr. rate to 1.75 volts per cell @ 20°C (68°F).
Applicable Operating Temperature Range	-40°C (-40°F) to +70°C (158°F).
Ideal Operating Temperature Range	+20°C (+68°F) to +30°C (+86°F ).
Floating Charging Voltage	6.75 to 6.90 VDC/unit Average at 25°C (77°F).
Recommended Maximum Charging Current Limit	0.25C20 amperes (82.5 amperes @ 100% depth of discharge) @ 20 hr. rate to 1.75VPC.
Equalization and Cycle Service Charging Voltage	7.05 to 7.20 VDC/unit Average at 25°C (77°F).
Maximum AC Ripple (Charger)	0.5% RMS or 1.5% P-P of float charge voltage recommended for best results.  Maximum voltage allowed = 1.4% RMS (4% P-P).  Maximum current allowed = 16.5 amperes RMS (C/20) to 1.75VPC.
Self Discharge	EverExceed Deep Cycle AGM Range batteries may be stored for up to 12 months at 20°C (68°F) and then a freshening charge is required. For higher temperatures the time interval will be shorter.
Accessories	Inter unit connectors racks and cabinet systems are available.
Terminal: Inserted	Threaded copper alloy insert terminal.
Terminal Hardware Initial Torque: Inserted Terminal	11 N-m

	Constant Power Discharging Ratings - Watts Per Cell @ 20°C (68°F)											
End Point Volts/Cell	1.5hr	2hr	3hr	4hr	5hr	8hr	10hr	12hr	20hr	24hr	100hr	
1.85	249	205	145	114	95.0	65.7	54.9	48.0	31.2	25.7	6.95	
1.80	265	210	151	120	99.7	68.3	57.0	48.6	31.6	27.1	7.34	
1.75	275	219	153	122	102	70.1	58.1	49.8	32.7	27.7	7.56	

	Constant Current Discharging Ratings - Amperes Per Cell @ 20°C (68°F)											
End Point Volts/Cell	1.5hr	2hr	3hr	4hr	5hr	8hr	10hr	12hr	20hr	24hr	100hr	
1.85	131	103	74.0	57.8	48.2	33.4	27.5	23.4	15.4	12.7	3.41	
1.80	138	111	78.1	61.4	51.0	34.5	28.8	24.5	16.0	13.5	3.63	
1.75	141	113	80.0	63.0	51.9	35.6	29.6	25.3	16.5	14.0	3.74	

Note: Batteries to be mounted with 0.39 in (1.00 cm) spacing minimum and free air ventilation. Specifications subject to change without notification.