

EXCELLENT CYCLING ABILITY FOR SOLAR/PHOTOVOL



DP-6200

SEALED VRLA MONOBLOC AGM BATTERIES VALVE REGULATED LEAD ACID BATTERY FOR CYCLING APPLICATIONS

6V 200AH @ 20 HR RATE to 1.75VPC 6V 220AH @ 100 HR RATE to 1.75VPC



SOLAR / PHOTOVOLTAIC WIND GENERATION INVERTER / MOBILITY TELECOMMUNICATION APPLICATIONS

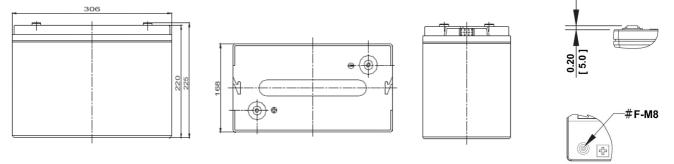
Innovative Features

- Thick positive plate design and high Tin alloy~12 years design life @ 20°C(68°F).
- Valve regulated lead acid battery (VRLA).
- High-Compression Absorbed Glass Mat technology (AGM) for greater than 99% recombination efficiency.
- Proprietary Fixed Orifice Plate Pasting technology applying active materials on both sides of the grid for consistent cell-to-cell performance, higher capacity and uniform grid protection.
- Operates at a low internal pressure.
- Heavy duty insert copper terminals for ease of assembly, reduced maintenance and increased safety.
- Advanced lead tin calcium alloy, reduces grid corrosion and promotes long battery life.
- Standard: Reinforced ABS (UL 94HB) container and cover.
- Optional: Flame-retardant reinforced ABS container and cover compliant with U.L.94 V-0 with an Oxygen limiting Index of greater than 28%.
- Over-sized, through the partition inter-cell welds provide low resistance connections, with minimal power loss.
- Flame arresting, low pressure safety release venting system for individual cells, recognized per U.L. 924.
- Multicell design for ease of installation and maintenance.
- Horizontal or vertical operation.

			6	VOLTS - 20	0 AMPERE	HOUR @ 20	HOUR RAT	E			
				AH Ca	pacity to 1.75	5VPC @ 20°C	(68°F)				
End Point Volts/Cell	1.5hr	2hr	3hr	4hr	5hr	8hr	10hr	12hr	20hr	24hr	100hr
1.75	129	138	146	154	158	174	180	184	200	204	220

Deep Cycle AGM Range





Length: 306mm Width: 168mm Height: 225mm

			Electi	rical Specifications		
Cells Per Unit	Voltage Per Unit	Weight	Electrolyte	Maximum Discharge Current(5s)	Short Circuit Current	Internal Resistance Milli-ohms
3	6.42	59.4lbs 27.0kg	SG = 1.300	1800 Amps	4800 Amps	3.0

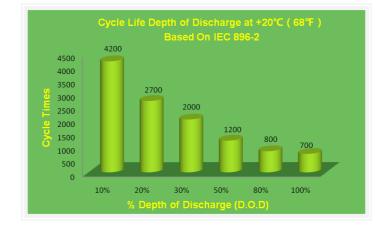
Capacity	200 Ah @ 20 hr. rate to 1.75 volts per cell @ 20°C (68°F). 220 Ah @ 100 hr. rate to 1.75 volts per cell @ 20°C (68°F).
Applicable Operating Temperature Range	-40°C (-40°F) to +70°C (158°F).
Ideal Operating Temperature Range	+20°C (+68°F) to +30°C (+86°F).
Floating Charging Voltage	6.75 to 6.90 VDC/unit Average at 20°C (77°F).
Recommended Maximum Charging Current Limit	40 Amperes (0.20C20 Amperes)
Equalization and Cycle Service Charging Voltage	7.05 to 7.20 VDC/unit Average at 20°C (77°F).
Maximum AC Ripple (Charger)	0.5% RMS or 1.5% P-P of float charge voltage recommended for best results. Maximum voltage allowed = 1.4% RMS (4% P-P). Maximum current allowed = 1.00 amperes RMS (C/20) to 1.75VPC.
Self Discharge	EverExceed Deep Cycle AGM Range batteries may be stored for up to 12 months at 20°C (68°F) and then a freshening charge is required. For higher temperatures the time interval will be shorter.
Accessories	F-M8 inter unit connectors racks and cabinet systems are available.
Terminal: Inserted	Threaded copper alloy insert terminal.
Terminal Hardware Initial Torque: Inserted Terminal	11 N-m

			Consta	nt Power Disc	charging Rati	ngs - Watts P	er Cell @ 20°	C (68°F)			
End Point Volts/Cell	1.5hr	2hr	3hr	4hr	5hr	8hr	10hr	12hr	20hr	24hr	100hr
1.85	152	123	87.5	69.5	57.5	39.8	33.3	28.9	18.8	15.6	4.13
1.80	161	128	91.8	72.6	60.6	41.4	34.5	29.6	19.5	16.4	4.43
1.75	167	133	93.6	74.4	61.7	42.5	35.4	30.1	19.8	16.7	4.56

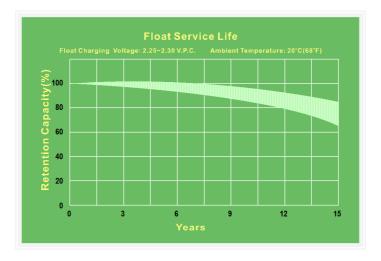
			Constant	Current Discl	narging Ratin	gs - Amperes	Per Cell @ 2	0°C (68°F)			
End Point Volts/Cell	1.5hr	2hr	3hr	4hr	5hr	8hr	10hr	12hr	20hr	24hr	100hr
1.85	78.9	62.7	44.7	35.3	29.1	20.3	16.7	14.3	9.34	7.68	2.06
1.80	83.6	67.1	47.7	37.3	31.1	20.9	17.5	14.9	9.7	8.22	2.12
1.75	86.0	68.9	48.5	38.4	31.6	21.7	18.0	15.4	10.0	8.48	2.20

Note: Batteries to be mounted with 0.39 in (1.00 cm) spacing minimum and free air ventilation. Specifications subject to change without notification.





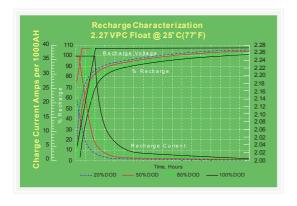
TYPICAL CYCLIC PERFORMANCE					
CAPACITY WITHDRAWN	CYCLES				
100%	700				
80%	800				
50%	1200				
25%	2100				
10%	4200				

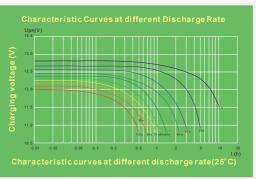




Deep Cycle AGM Range

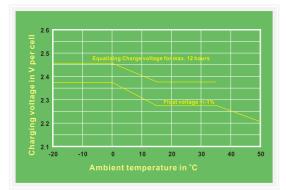




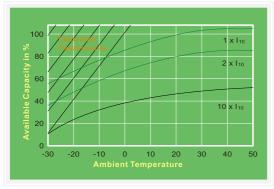


Float Voltage & charging

Constant Voltage charging is recommended 2.27VPC @ 25°C(77°F) Recommended float voltage: Float Voltage Range: 2.25VPC to 2.30 VPC @ 25°C(77°F) Equalize voltage: 2.35VPC for 12 Hours



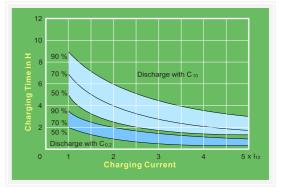
For charging 2.27 V/cell is recommended. The charging voltage must be compensated according to the curve for continuously different battery ambient temperature.



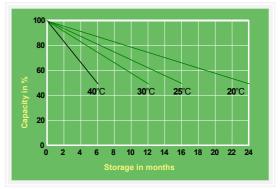
Extracted capacity in relation to the temperature.

Temperature compensation:

Apply for temperature range of 0°C / 32°F to 40°C / 104°F. Sub tract 3 mV / °C / cell or 1.7 mV / °F / cell, above 25°C / 77°F. Add 3mV / °C / cell or 1.7 mV / °F / cell, below 25°C / 77°F.



Recharging time in dependence of charging current (guide values) for up to 50, 70 and 90% of capacity at 25°C and with a charging voltage of 2.27 V/cell.



Self-discharge in relation to the storage temperature.

