Tubular OPzV Range





HIGH PERFORMANCE

GERMANY TECHNOLOGY



Specifications

- Extraordinary energy-saving features in addition with robust reliability
- Maintenance-free (no topping up) during the whole service life
- Nominal capacity 100~3000 Ah C₁₀
- \bullet Design life: 20 years at 20°C(80% remaining capacity from C_{10})
- Container material: ABS, UL 94-HB; optional: ABS, UL 94V-0
- Robust tubular plate technology
- Very low gassing due to internal gas recombination
- Long shelf life of up to 2 years at 20°C without recharge due to the very low self discharge rate
- Proof against deep discharge according to DIN 43 539 T5
- Cells in compliance with DIN 40742 Completely recyclable

Applications

- Emergency lighting
- □ Microwave radio systems □ Power generation plants
- Photovoltaic / Solar

Telecommunications



Innovative Features

- Tubular positive plates: Robust tubular plates consisting of a lead calcium antimony-free alloy, optimized for high corrosion resistances
- Pasted negative plates: Grid plate construction consisting of lead calcium alloy
- Separators: Micro porous and robust, for electrical separation of the positive and negative plates and optimized for low internal resistance
- Housing: ABS, on request flame retardant ABS according to UL 94 V-0
- One way relief valve: operates at low pressure and fitted with flame arrestor, release gas in case of excess pressure and protects the cell against atmosphere
- Poles: Screw connection for easy and safe assembly and maintenance-free connection with excellent conductivity
- Post seals: extremely high integrity post seal design to prevent electrolyte leakage and terminal corrosion
- Connectors: flexible fully insulated cable connectors screwed to the terminal with an insulated screw having a probe hole on the top for electrical measurement
- Electrolyte: Gel structure
- Proprietary Fixed Orifice Plate Pasting technology applying active materials on both sides of the grid for consistent cellto-cell performance, higher capacity and uniform grid protection.



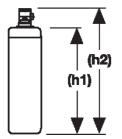


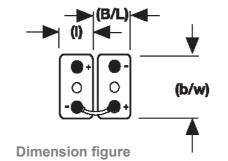


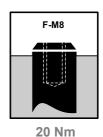
Copyright © EverExceed Corporation. All rights reserved.



Tubular OPzV Range







Container: ABS, UL 94-HB Optional ABS, UL 94V-0

Tubular OPzV Range Electrical Specifications & Dimensions

Part number	DIN Type	Nom. Voltage (V)	C10 AH to 1.80VPC	C100 AH to 1.80VPC	Outline Dimensions (mm)					Weight	Pole	Internal Resist.	Short Circuit	
					Length (I)	Width (b/w)	Height (h1)	Height t (h2)	Installed Length (B/L)	(kg)	Pairs	acc. to IEC 896-2 mOhms	acc. to IEC 896-2A	Terminal
2TV050350	5 OPzV 350	2	383	452	124	206	471	506	134	29.0	1	0.41	3450	F-M8

Acid density $d_N = 1.260 \text{ kg/l}$

Tubular OPzV Range Discharge Data Amperes at 20°C

End Point Volts/Cell	Discharge Tir	me in Minutes	Discharge Time in hours								
	15 min	30 min	1 hour	2 hour	3 hour	4 hour	5 hour	6 hour	8 hour	10 hour	20 hour
1.90	232	205	152	103	79.8	66.2	55.7	52.5	41.0	34.7	16.8
1.87	263	227	166	111	84.5	69.3	59.9	52.5	42.5	35.7	18.1
1.85	305	256	184	119	89.3	73.5	63.0	55.1	44.6	36.2	18.9
1.80	336	278	194	123	91.9	75.6	64.6	56.2	45.2	38.3	19.5
1.75	386	305	206	128	95.0	77.7	66.2	57.8	46.2	38.9	20.6
1.70	428	328	212	131	96.6	78.2	66.7	57.8	46.7	39.9	21.5

Tubular OPzV Range Discharge Data Watts at 20°C

End Point Volts/Cell	Discharge Ti	me in Minutes	Discharge Time in hours									
	15 min	30 min	1 hour	2 hour	3 hour	4 hour	5 hour	6 hour	8 hour	10 hour	20 hour	
1.90	312	294	266	191	149	125	107	94.5	77.7	67.2	33.0	
1.87	389	368	298	212	166	138	118	104	84.0	72.5	35.7	
1.85	532	459	357	244	190	154	130	114	91.4	76.7	37.2	
1.80	549	473	369	251	196	160	134	118	94.5	78.8	37.8	
1.75	625	524	411	270	206	166	139	120	94.5	78.8	38.8	
1.70	689	567	429	278	206	166	139	120	94.5	78.8	39.7	

Long Duration Discharge Capacity (Ah) at 20°C

Part No.	DIN Type	End Point Volts/Cell	C ₂₄	C ₄₈	C ₁₀₀	C ₁₂₀	C ₂₄₀
2TV050350	5 OPzV 350	1.85	393	437	448	457	465
210030330	5 OF 2V 550	1.80	397	441	452	462	470

Actual battery performance data may be +/-5% of figures shown above.

